

## Modular Cooking Range Line EVO700 400mm Electric Fry Top, Smooth Brushed Chrome Horizontal Plate

ITEM #	
MODEL #	
NAME #	
SIS #	
AIA #	



372328 (Z7IINDAOMCA)

Half module electric fry top with smooth brushed chrome cooking plate, horizontal, thermostatic control, scraper and stopper included

# **Short Form Specification**

#### Item No.

To be installed on open base installations or bridging supports. Smooth horizontal cooking surface in brushed chrome. Temperature range from 120°C to 280°C. Removable drawer below the cooking surface for the collection of grease and fat. Exterior panels in stainless steel with Scotch Brite finish. One piece pressed work top in 1.5 mm thick stainless steel. Right-angled side edges to allow flush-fitting junction between units.

## **Main Features**

- Unit to be mounted on open base cupboards, bridging supports or cantilever systems.
- Large drain hole on cooking surface permits the draining of fat into large 1 liter collector placed under the cooking surface.
- Large grease collection container available as optional accessory to be installed under top units over open base cupboard.
- Safety thermostat and thermostatic control.
- Stainless steel high splash guard on the rear and sides of cooking surface. Splash guard can be easily removed for cleaning.
- IPx4 water protection.
- Frontal simmering zone.
- Temperature range from 120° up to 280°C.
- Rough brushed chrome surface is highly resistant to scratches and facilitates cleaning operations at the end of the day.
- Scraper for smooth plate included as standard.
- Infrared heating elements mounted below the cooking surface.
- Suitable for countertop installation.

## Construction

- · Cooking surface completely smooth.
- All exterior panels in Stainless Steel with Scotch Brite finishing.
- One piece pressed 1.5 mm work top in Stainless steel.
- Model has right-angled side edges to allow flush fitting joints between units, eliminating gaps and possible dirt traps.
- Cooking surface 12mm thick brushed chrome for optimum grilling results and ease of use.

APPROVAL:





## **Included Accessories**

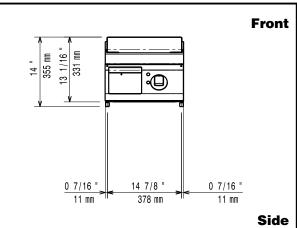
•	1 of Scraper for smooth plate for fry tops	PNC 164255
•	1 of Stopper for 900 fry top with horizontal plate	PNC 206296

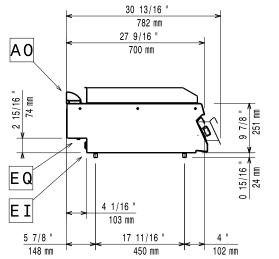
Horizontal plate		
<b>Optional Accessories</b>		
<ul> <li>Scraper for smooth plate for fry tops</li> </ul>	PNC 164255	
<ul> <li>Junction sealing kit</li> </ul>	PNC 206086	
<ul> <li>Support for bridge type installation, 800 mm</li> </ul>	PNC 206137	
<ul> <li>Support for bridge type installation, 1000 mm</li> </ul>	PNC 206138	
<ul> <li>Support for bridge type installation, 1200 mm</li> </ul>	PNC 206139	
<ul> <li>Support for bridge type installation, 1400 mm</li> </ul>	PNC 206140	
<ul> <li>Support for bridge type installation, 1600 mm</li> </ul>	PNC 206141	
<ul> <li>Support for bridge type installation, 400 mm</li> </ul>	PNC 206154	
Frontal handrail 400 mm	PNC 206166	
<ul> <li>Frontal handrail 800 mm</li> </ul>	PNC 206167	
<ul> <li>Large handrail (portioning shelf) 400 mm</li> </ul>	PNC 206185	
<ul> <li>Large handrail (portioning shelf) 800 mm</li> </ul>	PNC 206186	
<ul> <li>Frontal handrail 1200 mm</li> </ul>	PNC 206191	
<ul> <li>Frontal handrail 1600 mm</li> </ul>	PNC 206192	
<ul> <li>Right and left side handrails</li> </ul>	PNC 206240	
<ul> <li>Chimney upstand, 400 mm</li> </ul>	PNC 206303	
• 2 side covering panels, height 250 mm, depth 700 mm	PNC 206320	
<ul> <li>Grease/oil container kit for frytops</li> </ul>	PNC 206346	
<ul> <li>Base support for feet or wheels - 800mm (EVO700/900)</li> </ul>	PNC 206367	
Chimney grid net, 400mm	PNC 206400	



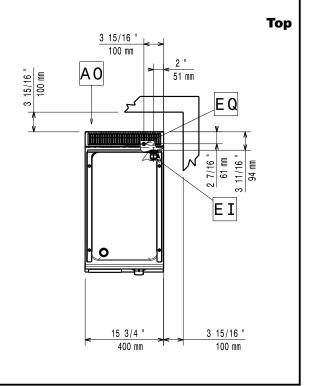


# Modular Cooking Range Line EVO700 400mm Electric Fry Top, Smooth **Brushed Chrome Horizontal Plate**





El = Electrical inlet (power) **EQ** = Equipotential screw



## **Electric**

Supply voltage: 400 V/3 ph/50-60 Hz

Predisposed for:

**Electrical power, max:** 4.2 kW **Total Watts:** 4.2 kW

## **Key Information:**

If appliance is set up or next to or against temperature sensitive furniture or similar, a safety gap of approximately 150 mm should be maintained or some form of heat insulation fitted.

Working Temperature MIN:	120 °C
Working Temperature MAX:	280 °C
External dimensions, Width:	400 mm
External dimensions, Depth:	700 mm
External dimensions, Height:	250 mm
Net weight:	40 kg
Shipping weight:	47 kg
Shipping height:	540 mm
Shipping width:	460 mm
Shipping depth:	820 mm
Shipping volume:	$0.2 \; m^3$
Cooking surface width:	330 mm
Cooking surface depth:	540 mm

